




# Public Hearing 2019-2020

### **Maintaining Excellence**

**April 30, 2019** 



**Factors Included in the Process of Planning a Budget** 



- Student Achievement
- Safety and Security
- Improving Transportation System
- Enrollment Projections
- Class Size
- Special Education
- Staffing, Contracts and Benefits
- Program Offerings
- Technology
- Professional Development
- Curriculum and Instruction
- Supplies
- Facilities and Maintenance




# Montgomery Township School District Budget Process



### The budget process is ever going with the board, administration and community

- September 2018 District staff began the formalization of the 2019-2020 budget
- December/February Superintendent and administrators reviewed budget requests for reasonableness of needs
- March 7, 2019 State aid was released
- March 12, 2019 The Board of Education adopted a tentative budget



## Montgomery Township School District **Budget Process**




- March 19, 2019 District submitted the budget to the Executive County Superintendent for approval
- April 18, 2019 Reviewed budget for the public presentation with the Operations, Facilities and Finance Committee
- April 22, 2019 The Executive County Superintendent approved the 2019-2020 budget for advertising
- April 25, 2019 Advertised in the newspaper
- April 30, 2019 Public Hearing and Board of Education adoption of the 2019-2020 school budget



### Montgomery Township School District Explanation of Funds



- General Fund
  - Operating Budget Today's Focus
- Special Revenue Fund
  - Entitlements received later in year
- Debt Service Fund
  - Obligation at time of debt occurring
    - i.e. Sale of bonds



### Montgomery Township School District Enrollment



Fiscal Year	Enrollment	Change in Enrollment	Percentage Change in Enrollment
2019/2020*	4637	-47	-1.01%
2018/2019	4684	-103	-2.20%
2017/2018	4787	-12	-0.25%
2016/2017	4799	36	0.75%
2015/2016	4763	26	0.55%

\*2019/2020 are Estimated Projections





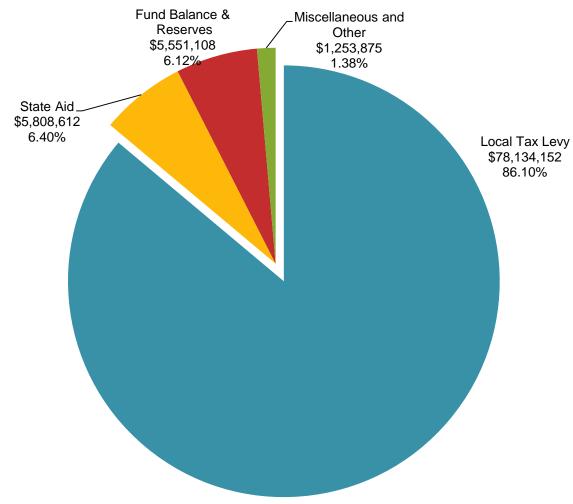
Where Does the Money Come From?





#### **General Fund Sources**







#### Montgomery Township School District Revenue & Sources




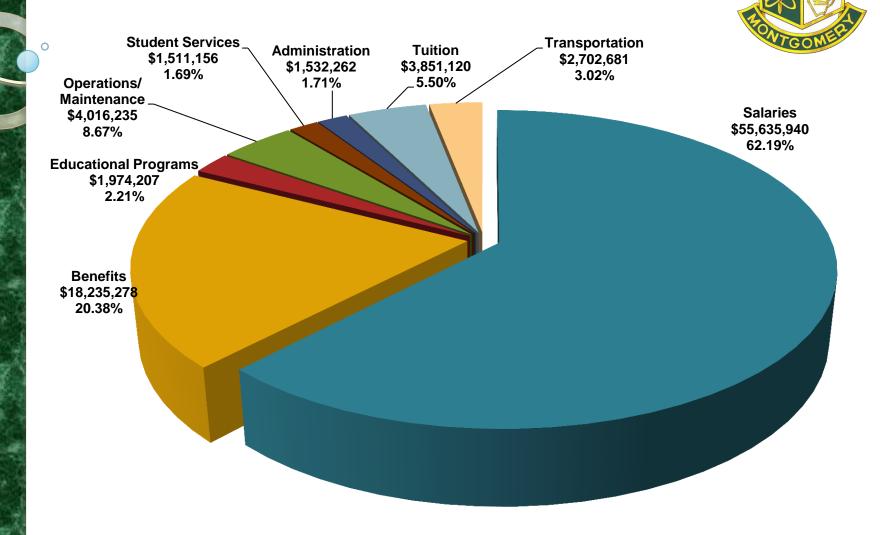
Tax	k levy				
	2018-2019 Tax levy		\$75,780,287		
	Tax levy of 2%			1,515,606	
	Health Care Adjustment			572,987	
	Use of Banked Cap		265,272		
		Total			\$ 78,134,152
Sta	ite aid				
	2018 – 201	.9 budgete	d	\$ 4,849,956	
	Increase to Extraordinary Aid Based on Projection			439,000	
	Increase in State Aid			419,656	
	Nonpublic Funding		100,000		
		Total			5,808,612
Ot	her				
	2018 – 201	.9 Capital R	eserve Withdraw	\$ 0	
	2018 – 201	.9 Miscella	neous	283,379	
	2018 – 201	.9 Budgete	d Fund Balance	3,729,336	
	2018 – 2019 Unrestricted Miscellanous		512,845		
	Increase to Unrestricted Miscellanous		532,840		
	Increase to Capital Reserve Withdraw		1,085,000		
	Increase to Miscellaneous		(75,189)		
	Increase to Budgeted Fund Balance		736,772		
		Total			6,804,983
			2019 – 2020 Total Operating Budget		\$90,747,747
			2018 – 2019 Total Budgeted Operating Budget		\$85,155,803
			2019 – 2020 Increase in Sources		\$ 5,591,944






#### Where Does the Money Go?







## Montgomery Township School District Appropriations to Note



Increases to Appropriations	
Salaries	\$ 2,827,140
Health benefits	1,058,768
Tuition	941,319
Replace Shingled Roof OHES	800,000
Sand and Refinished Gym Floors LMS	30,000
Replace Auditorium Carpet UMS	155,000
Replace Interior Doors UMS	65,000
Replace Carpet Coral Room MHS	35,000
7 School Buses Leasing	145,370
Decreases to Appropriations	
Operations & Maintenance	(282,180)
Extracurricular Activity/Sports	(81,763)
Equipment for Districtwide Technology	(14,000)
Purchase Professional Services	(55,638)
Other Miscellaneous	(32,072)
	\$ 5,591,944
<b>Total Operating Sources for 2019/2020</b>	\$ 5,591,944




### Montgomery Township School District Cost Per Pupil Calculation



Category		<u>Amount</u>	Percentage
Classroom Instruction		\$37,578,601	46%
Benefits		18,235,278	22%
Support Services		10,524,496	13%
Operations & Maintenand	ce of Facilities	6,942,423	9%
Administration		6,121,066	8%
<b>Extracurricular Activities</b>		1,462,776	2%
	Total	\$80,864,640	100%
	Enrollment	4,637	
	Cost Per Pupil	\$ 17,439	

The Department of Education does not include pensions paid by state, local contributions to special revenue, tuition expenditures, interest payments on lease purchase buildings, transportation costs, residential costs, judgments against the district, equipment purchases, facility acquisitions and construction, debt service and restricted funds in the per-pupil calculation.








	 Montgomery Township 2019-2020		Rocky Hill Borough 2019-2020
2019 Net Valuation Taxable	\$ 3,885,578,917	Α	\$ 131,393,869
2019-2020 School Taxes - General	\$ 76,156,511	В	\$ 1,977,641
2019 Tax Rate on Average Home	\$ 0.01960	B/A=C	\$ 0.01505
2019 Average House Assessment	\$ 500,806	D	\$ 447,200
2019 Total School Taxes on Average Home	\$ 9,816	D/C=E	\$ 6,731
2018 Total School Taxes on Average Home	\$ 9,756	F	\$ 6,488
2019 Estimated Monthly Increase	\$ 5.00	E-F/12	\$ 20.25

Net valuations and average house assessments furnished by localities.

	Montgomery	Rocky Hill
Student Enrollment October 15, 2018	4,568.50	111.50



#### Montgomery Township School District 5-Year Financial Timeline: A Look Ahead



Board and District Responsiveness to Community Interest

#### **Future Considerations:**

- Full-Day Kindergarten \$1 Million to \$2 Million (staffing and facilities)
- Later School Start Times \$1.5 million to \$2.5 Million (transportation, etc.)

#### **Additional Plans:**

- Increase Maintenance Reserve
- Reduce Parking Fee





### **Thank You**